

#### Clwyd Pension Fund

### Responsible Investment Training: Net Zero and Sustainable Equity

May 2021



#### Introduction

This presentation is addressed to the Pension Fund Committee (the 'Committee') of the Clwyd Pension Fund (the 'Fund'). In this presentation we provide background to three key Responsible Investment topics. At the 9 June 2021 meeting the Committee will be asked to adopt a number of key recommendations linked to these topics.

More specifically in this presentation we consider:

- 1. What is driving investors' policy decisions to adopt a Net Zero commitment (e.g. being Net Zero by 2050).
- 2. How the Fund could adopt net zero targets and implement a plan.
- 3. A high level introduction to global sustainable listed equity.

We appreciate this is a complex subject area and this training session is intended to allow for questions and discussion to enable further understanding for all.

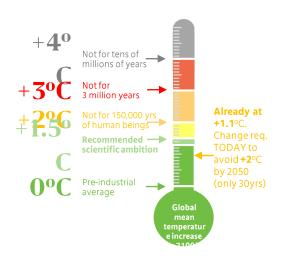
We would encourage all attendees to ask any questions they would like answered or seek clarification in respect of any area covered.

# Adopting a Net Zero Commitment

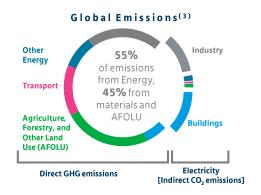
#### **Climate Change Context**

#### Why investors need to transition

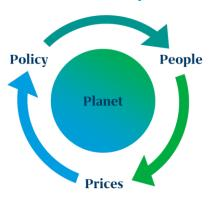
To address climate change requires us to reduce fossil fuel emissions to limit temperature increases



We must reduce greenhouse gas emissions by 45% by 2030 (on 2010 levels) to achieve net zero by 2050, according to the Intergovernmental Panel on Climate Change (IPCC)<sup>(2)</sup>, for the greatest probability to achieve <2°C, ideally 1.5°C



In response, governments, companies, consumers, voters, and market prices are changing. As the planet warms for more people in more places, we expect the transition momentum will only increase



(1) Climate Action Tracker (http://climateactiontracker.org/) - last updated September 2020; (2) Intergovernmental Panel on Climate Change, the source of scientific information and technical guidance for Parties to the UN Framework Convention on Climate Change (UNFCCC) 2018 1 °C Report; (3) IPCC, 2014: Climate Change 2014: Synthesis Report. Contribution of Working Groups I, II and III to the Fifth Assessment Report of the Intergovernmental Panel on Climate Change [Core Writing Team, R.K. Pachauri and L.A. Meyer (eds.)]. IPCC, Geneva, Switzerland, 151 pp



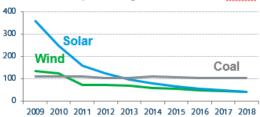
#### **Transition to a Low-Carbon Economy**

#### What is already happening

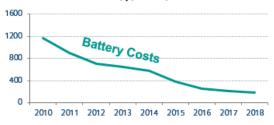
Technology development and price disruption in the energy sector is already evident.

The costs of renewable energy <sup>(1)</sup> and storage <sup>(2)</sup> have meaningfully fallen. This, together with development and uptake in energy efficiency, greener grids, and electrifying new sectors is changing whole supply chains.

#### Unsubsidized LCOE for US utility scale generation (\$/mwh)



Lithium-ion battery storage costs (\$/kwh)



(1) Lazard; (2) Bloomberg New Energy Finance. (3) Bloomberg, 2020

#### Markets are recognising climate in pricing already and investors want to be on ahead of the curve.

Investors already face transition risk, including stranded assets potential, if the market moves more quickly or suddenly than expected towards a 'well below 2°C' scenario. Assessing those companies and countries most vulnerable to transition disruption and opportunities is needed to stay ahead of market movements.

A renewables company has recently eclipsed the market capitalisation of an oil company that has been one of the biggest household names (3).





#### From Disclosure to Transition Commitments

#### **Investors Are on the Move**

After 10 years on investor radars, 5 years since the Paris Agreement, 3 years since the TCFD framework, a growing investor cohort are now focused on action plans for decarbonising.



• **Disclosure** framework released in 2017, with the UK Chancellor of the Exchequer announcing mandatory disclosure across the UK economy by 2025. LGPS can expect a consultation on TCFD requirements this year.



500+ companies have approved Science Based Targets (SBTs).



 The Institutional Investor Group on Climate Change (IIGCC) published the Net Zero Investor Framework developed by >70 investors.



MERCER

**The UN's 'Race to Zero'** that tracks net zero by 2050 targets suggests positive momentum (120 countries + hundreds of cities, companies, universities and investors). Financial regulators are also signalling change, not just in Europe.

Sources: Asset Owner Alliance - <a href="https://www.unepfi.org/net-zero-alliance/">https://www.unepfi.org/net-zero-alliance/</a>; Science Based Targets - <a href="https://sciencebasedtargets.org/">https://sciencebasedtargets.org/</a>; IPCC 1.5°C report; Deutsche Bank Research: 'Past the Tipping Point with Customers and Stockmarkets, Sept 2019

## Transition to a Low-Carbon Economy Why investors are targeting a <2°C Scenario

Mercer supports the increasing investor focus to move forward from scenario analysis<sup>(1)</sup> to target a <2°C scenario as a priority, because in this scenario:



- Risks more likely in the short term –
   divergence in sectors (e.g. energy and utilities) and
   asset classes (e.g. equities and infrastructure),
   means investors should be monitoring for
   disruption to reduce portfolio risk where possible
- Opportunities more likely in next decade targeted allocations to companies delivering the solutions to building transition capacity and adapting to physical damages is expected to provide additional diversification benefits and new return opportunities.
- 3. Transition scenario more likely than not investors need to navigate the pace of possible transition between a 3 °C and 1.5 °C scenario and build resilient portfolios accordingly. It is unlikely that there will not be a transition of some magnitude.
- 4. In investors' best interests over the long term setting targets and aligning action to influence a <2°C scenario, where possible, is consistent with fiduciary duty as this is expected to be most beneficial scenario for long term investors (like pension funds, insurers, endowments), particularly for those with beneficiary timeframes over multiple decades.

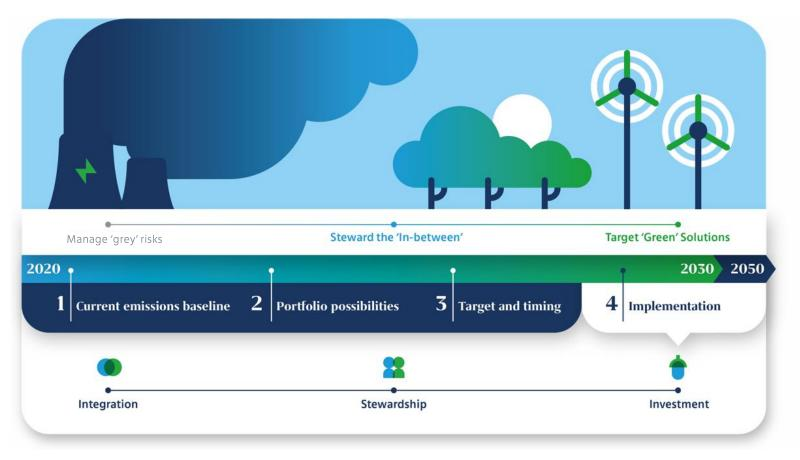
(1) Mercer's Investing in a Time of Climate Change (2015) and The Sequel (2019) document the scenario analysis findings that compare the asset class and sector impacts on returns under a 2°C scenario as compared to a 3°C or 4°C scenario over different time periods.



# Setting a Path to Net Zero

#### How we can shift a portfolio from Grey to Green

#### **Investing in a Time of Transition**



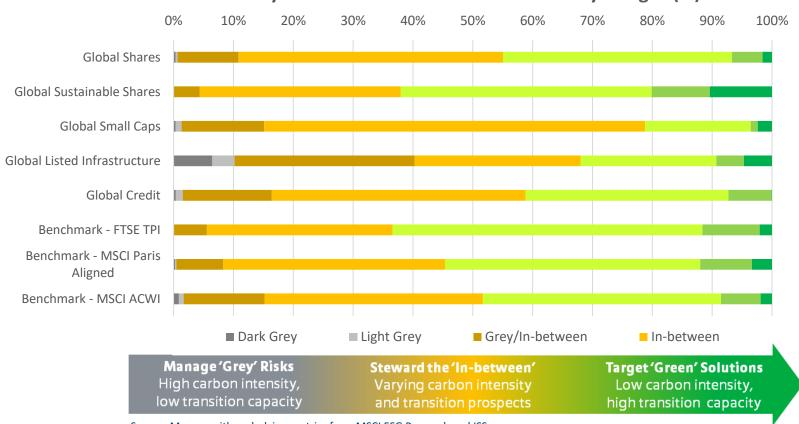
Seek to manage the 'grey' risks, including fossil fuel exposure, through detailed analysis



#### **Single Sector Funds Example**

#### Transition assessment by weight (%)

#### **Analytics for Climate Transition Results by Weight (%)**



Source: Mercer, with underlying metrics from MSCI ESG Research and ISS



## **Case Study Mercer Investment Solutions Europe**

- Mercer Investment Solutions Europe is aiming to:
  - transition all fund of funds assets towards net zero emissions by 2050
  - with at least 45% reduction in emissions by 2030
- Emissions reductions will be on an absolute emissions basis.
- Aligns with the ambitions of the Paris Agreement to target a 1.5°C limit on global temperature increases.
- Covers the majority of multi-asset funds and the Model Growth Portfolio which is held by the majority of UK based fiduciary management clients.



# **Transition Metrics and Targets Example Implementation Plan**

2020			2030 2050			
	Integration (Risk Reduction)	Stewardship (Transition Support)	Investment (Solutions)			
2025 and 2030	<ul> <li>Emissions Reduction Targets across asset classes         33% and 50% reduction in carbon intensity by 2025 and 2030 respectively across asset classes:         <ul> <li>Equities, fixed income etc.</li> </ul> </li> <li>Decrease allocation to high carbon / low transition portfolio exposures.</li> </ul>	<ul> <li>Transition Improvement Target:         <ul> <li>20% and 33% shift by 2025 and 2030</li> <li>respectively from lower transition category to higher transition category exposures across listed assets and property.</li> </ul> </li> <li>Engagement Target:         <ul> <li>A targeted focus on the top twenty holdings – particularly utilities – in proactive voting and engagement.</li> </ul> </li> </ul>	Increase allocation to low-carbon / sustainability-themed exposures.  Green Solutions Target: 20% and 33% allocation by 2025 and 2030 respectively in total across all asset classes:  • Equities, fixed income etc.			
2021 - 2023	<ul> <li>Achieve c. half of emissions reductions by 2023 via listed equities and corporate credit.</li> </ul>	<ul> <li>Mercer Climate Transition Assessment tool to be a reference for annual monitoring together with manager engagement.</li> </ul>	Current analysis expects 15% increases can be achieved by the end of 2023.			
2021/ 2022	<ul><li>Undertake first set of analysis</li><li>Develop implementation plan</li><li>Communicate to stakeholders</li></ul>					

The plan would be revisited annually and implemented over three yearly cycles. Longer term 2025 and 2030 targets would also be introduced



# Sustainable Global Listed Equity



#### What is sustainable equity?



#### Combining long-term thematic changes with emerging technologies and having a broader perspective on risk

- A portfolio of companies focused on sustainable business management and global trends.
- Often based around selecting companies aligned with sustainability themes, such as health, energy efficiency, education, labour rights, etc.
- Generally long-term time horizon and lower expected turnover.
- Can be concentrated and typically quality/ growth oriented.

- Strategies are increasingly considering sustainable impact reporting and alignment with the Sustainable Development Goals (SDGs).
- Sustainable equity strategies are well-placed to capture positive investment opportunities associated with the shift to a low carbon economy
- Mercer has identified several highly-rated strategies taking a broad, diversified approach as well as those with a more specialist (regional or sustainability theme) approach.

#### Supporting positive social and environmental impacts



#### **Listed Equity Portfolio**

Manager / Fund	Strategic Assset Allocation %			
Russell - WPP Global Opportunities – Global Equity	5.0			
BlackRock ESG Fund – Global Equity	5.0			
Total Developed Global Equity	10.0			
Wellington Emerging Markets (Core) - EM Equity	3.0			
Wellington Emerging Markets (Local) - EM Equity	3.0			
BlackRock EM (Passive) – EM Equity	4.0			
Total Emerging Market Equity	10.0			
Total Equity	20.0			

- ESG funds, like sustainable equity, are naturally biased towards companies with better governance practices and those with less environmentally and socially damaging business models.
- Based on the current investment opportunities and long-term themes, we strongly believe sustainable equity strategies should form a material allocation of the Fund's equity investments.

We believe sustainable equity strategies are well positioned for the 'new normal'



# Key Takeaways



#### **Three Upcoming Recommendations**



Adopt a Net Zero
Ambition for the Fund



Support your Net Zero target with a credible implementation plan



Formally request that the Wales Pension
Partnership offer a
Sustainable Global Equity
Fund



# Appendix



#### **Responsible Investment roadmap**



Climate change scenario analysis and carbon footprinting Q4 2020 / Q1 2021



Work with WPP to develop an active Sustainable Global Equity Fund H2 2021



Update ISS for latest decisions – asset allocations, plus overarching decision as to whether to adopt a net zero ambition and framework H2 2021



Net Zero Commitment and target setting H2 2021



Work with WPP to produce UK Stewardship Code report rand TCFD report 2021/22



Build up exposure to sustainable private market allocations Ongoing



#### **Transition and Decarbonisation Principles**

#### What we mean

What we DON'T mean by Decarbonisation	and what Mercer DOES mean by Decarbonisation					
Immediate	A multi-year plan to significantly reduce emissions in the portfolio, with the decade to 2030 critical to a net zero 2050 target, and 3-5 year targets also helpful.					
divestment from only fossil fuel energy	Scope 1,2, (and soon scope 3) emissions for all sectors, energy supply plus the demand side sectors.					
only in equities,	A total portfolio approach, including real assets (property and infrastructure), that seeks reductions in portfolio emissions (intensity) and real world emissions (absolute).					
regardless of price	'Decarbonisation-At-The-Right-Price' to build flexibility into the strategic plan to capitalise on opportunities that may arise in the shorter term.					
or capacity for emissions reduction in the future,	Looking beyond emissions today to account for transition plans expected to impact emissions tomorrow and transformative solutions opportunities.					
with disregard for broader investment and ESG principles	Traditional investment and ESG factors must continue to be considered to ensure the focus on carbon doesn't miss other issues or create unintended consequences.					



# Net Zero Commitments and Action What are Investment Managers Doing?

#### **Making net zero commitments**

- Net Zero Asset Managers initiative launched in December 2020.
- International group of asset managers committed to supporting the goal of net zero greenhouse gas emissions by 2050 and supporting investing aligned with net zero emissions by 2050.

#### 87 signatories

\$37 trillion in assets under management



#### Launching products that support their net zero ambitions

Managers are innovating and launching climate change strategies to help meet their net zero targets.

Innovative strategies include:

- Passive equity/fixed income funds based on EU Parisaligned Benchmarks / Climate Transition benchmarks.
- Sustainable thematic / impact equity funds focused on climate solutions.
- Fixed income funds incorporating green bonds.
- Real estate and infrastructure funds with net zero targets.
- Low carbon transition / physical resilience focused private market funds.

#### Five climate change parameters of the FTSE TPI Climate Transition Index:



Fossil fuel reserves



Management quality



Carbon emissions



Carbon performance



Green revenues

Source: FTSE Russell

Copyright © 2021 Mercer Limited All rights reserved.



#### **Climate Transition: The How and What?**

#### How does Mercer help you align to Net Zero?

Mercer's climate transition advice, supported by Mercer's Analytics for Climate Transition (**ACT**), follows a step by step approach to align to a net zero\* outcome by 2050. Mercer will help you to:

- 1. Calculate the baseline current emissions, transition capacity and green exposures
- 2. Analyse portfolio possibilities for implementing a portfolio wide transition by asset class
- 3. **Set measurable targets** for reducing emissions and growing transition capacity, tested against different scenario pathways
- 4. Implement a plan, drawing on outputs from each step and our recommended priorities.

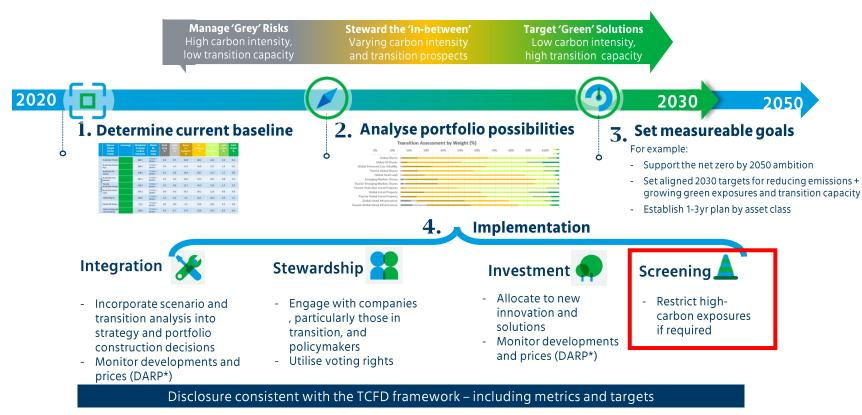
#### What is the End Result?

At completion, you will be well prepared to establish a climate transition plan, including targets, and have confidence in answering key questions: Can we reduce emissions and set aligned targets while a) meeting investment objectives? & b) not just divesting today's high carbon companies? And can this be practically implemented and monitored?

\*'Net zero' means emissions are reduced as far as possible, where there are options to do so, with any remaining emissions offset by absorbing an equivalent amount from the atmosphere e.g. in nature (trees and soils) or via carbon capture and storage or use technologies



#### **Mercer Climate Transition Framework**



(\*DARP - Decarbonisation at the Right Price)



#### **Calculate the Baseline**

Sample dashboard

The 'Grey'
High carbon intensity,
low transition capacity

The 'In-between'
Varying carbon intensity
and transition prospects

The 'Green'
Low carbon intensity,
high transition capacity

	Mercer Single Sector Funds	Coverage	Investor's Contribution to Absolute Emissions	Metric By Asset Class	Weighted Average Carbon Intensity	Metric By Asset Class	Dark Grey%	Light Grey %	Grey/ In- between %	In- between %		Light Green %	Dark Green %
Public – Liquid	Global Shares		74,543.4	T CO2	86.0	T CO2e / \$M Rev	0.3	0.3	9.7	42.1	36.4	4.9	1.5
	Global Sustainable Shares		5,711.9	T CO2	73.6	T CO2e / \$M Rev	0.0	0.0	4.1	31.8	39.6	9.2	9.8
	Global Small Caps		47,031.3	T CO2	108.8	T CO2e / \$M Rev	0.3	1.0	13.5	62.4	17.3	1.2	2.3
	Global Listed Infrastructure		11,115.2	T CO2	1085.1	T CO2e / \$M Rev	6.0	3.5	27.9	25.7	21.1	4.3	4.4
	Global Credit		22,219.0	T CO2	Corporate: 135.7 Sovereigns: 15.8	T CO2e / \$M Rev & TCO2e / \$M GDP	0.2	0.7	8.8	25.3	20.2	4.3	0.0
Private – Illiquid	Australian Direct Property		12,153.4	T CO2	69.7	TCO2e/\$ Sqm	-	-	-	-	-	-	-
	Global Unlisted Infrastructure		ТВС	T CO2	758.2	T CO2e / \$M Rev (proxy)	-	-	-	-	-	-	-

Source: Mercer, with underlying metrics from MSCI ESG Research and ISS



## The impact of Covid-19 Fast forward to the future?

• The Covid-19 pandemic has accelerated a number of existing trends, and magnifying distinctions between winners and losers:



**Stay at Home** Remote working and staycations Winners: Internet based technology companies; warehouses; supermarkets; renewable energy; healthcare.

Losers: Retail; offices; travel; fossil fuel market; leisure.



Climate Change Move to a low carbon economy Lower carbon emissions generated over last 12 months but emissions reductions caused by previous economic shocks have been temporary.

Learnings from this pandemic can help to support the development of investor practices, which better prepare portfolios to weather other systemic risks, like climate change.



Corporate resilience
Focus from Shareholder
to Stakeholder

Resilient companies in the short and long term are those that have:

- Comprehensive business plans;
- Prudent cash reserves;
- Strong stakeholder relations; and
- Positive response to labour rights.



#### **Important notices**

References to Mercer shall be construed to include Mercer LLC and/or its associated companies.

© 2021 Mercer LLC. All rights reserved.

This contains confidential and proprietary information of Mercer and is intended for the exclusive use of the parties to whom it was provided by Mercer. Its content may not be modified, sold or otherwise provided, in whole or in part, to any other person or entity without Mercer's prior written permission.

Mercer does not provide tax or legal advice. You should contact your tax advisor, accountant and/or attorney before making any decisions with tax or legal implications.

This does not constitute an offer to purchase or sell any securities.

The findings, ratings and/or opinions expressed herein are the intellectual property of Mercer and are subject to change without notice. They are not intended to convey any guarantees as to the future performance of the investment products, asset classes or capital markets discussed.

For Mercer's conflict of interest disclosures, contact your Mercer representative or see http://www.mercer.com/conflictsofinterest.

This does not contain investment advice relating to your particular circumstances. No investment decision should be made based on this information without first obtaining appropriate professional advice and considering your circumstances. Mercer provides recommendations based on the particular client's circumstances, investment objectives and needs. As such, investment results will vary and actual results may differ materially.

Past performance is no guarantee of future results. The value of investments can go down as well as up, and you may not get back the amount you have invested. Investments denominated in a foreign currency will fluctuate with the value of the currency. Certain investments, such as securities issued by small capitalization, foreign and emerging market issuers, real property and illiquid, leveraged or high-yield funds, carry additional risks that should be considered before choosing an investment manager or making an investment decision.

Information contained herein may have been obtained from a range of third-party sources. Although the information is believed to be reliable, Mercer has not sought to verify it independently. As such, Mercer makes no representations or warranties as to the accuracy of the information presented and takes no responsibility or liability (including for indirect, consequential or incidental damages) for any error, omission or inaccuracy in the data supplied by any third party.



# brighter brighter